

Broadband Light Source Desktop

Model Number: IPSDM1321-×××

1. Configuration

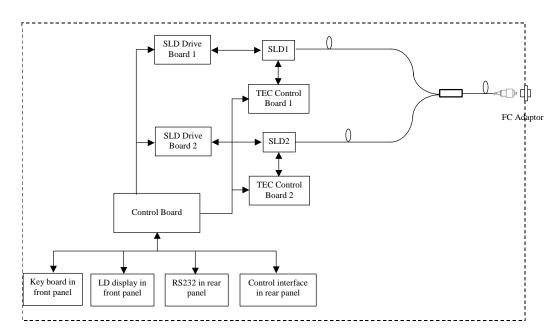


Figure 1 Configuration of IPSDM1321-×××× SLD light source desktop

2. Absolute Maximum Ratings

Parameter	Min.	Max.	Unit
Power Supply Voltage	100	240	VAC
Storage Temperature	-40	+85	°C
Humidity	10	95	%

3. Recommended Operational Condition

Parameter	Min.	Typ.	Max.	Unit
Operating Temperature	10	25	35	°C
Operating Humidity	30	60	75	%



4. Optical characteristics

Items	Spe	cificatio	ns	Unit	Notes
Items	Min.	Typ.	Max.	UIIIt	Notes
Center Wavelength	1300	1310	1320	nm	@25°C, CW optical power
3 dB Optical Bandwidth	100	-	-	nm	and Connectors are included.
Power Density at Spectral	-15.0			dBm/	
Peak	-13.0	-	-	0.1nm	
ASE Ripple @ 0.1nm	-	-	1.0	dB	
Spectrum Flatness	-	-	2.0	dB	
Optical Power Stability	-	-	±0.1	dB	Stability test of Pmax after
(8hr)					0.5 hour warm up at 25°C.
Optical Output Type	FC Female Adapter			Fiber pigtail available	
Fiber Connector	FC/APC		-	As shown in Section 6 in	
Fiber Type	SMF/PMF		_	detail	

5. Electrical characteristics

Item	Specifications		Unit	Notes		
Item	Min.	Typ.	Max.	Unit	Notes	
Optical Power Control	Independent current			-	Press keyboard in the front	
	control for each SLD			panel manually, or via RS232		
				by computer.		
SLD Drive Current	SLD drive current display			-	Or get data through RS232.	
Monitor	on Screen					
Keyboard lock	Lock & Key switch for		-	A keyboard disable switch in		
	front panel buttons'			the rear panel.		
	activation					
Connector for RS232	DB9 Connector, Male		-	In the rear panel		
Connector for Control	DB9 Co	nnector	, Female	-		



6. Physical Dimensions and Mechanical Specifications

Size: 344mm(W)×260mm(D)×90mm(H)

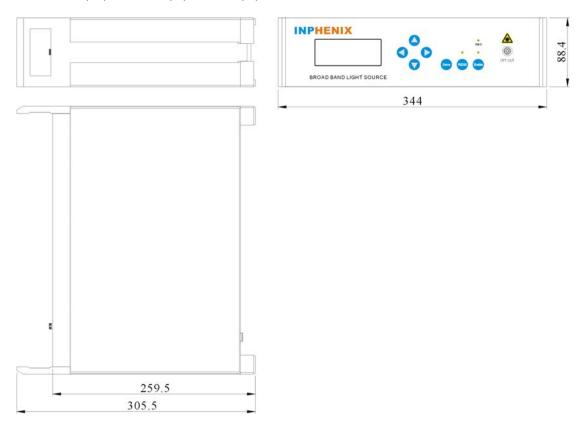
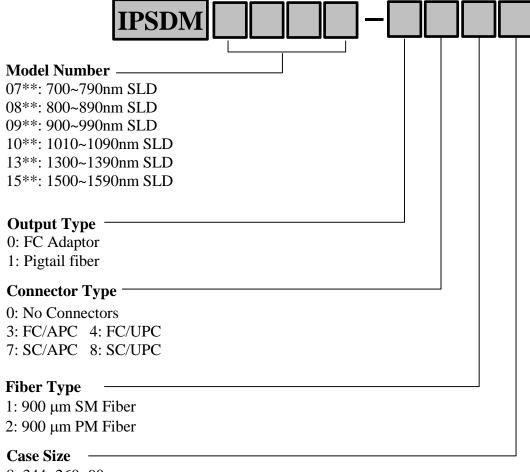


Figure 2 Mechanical drawing of IPSDM1321-0318 SLD light source desktop

INPHENIX

7. Part Numbering Structure of SLD light source desktop



8: 344×260×90mm case 9: 450×300×90mm case

Example: IPSDM1521-0318: 1550nm-type SLD light source desktop in 344×260×90mm case with FC adaptor output, 900um SM fiber with FC/APC connector.

Corporate Office

250 North Mines Rd Livermore, CA 94551 Tel: 925.606.8809 Fax: 925.606.8810 www.inphenix.com sales@inphenix.com